

Continued International Cooperation in Aerospace A Requirement For Success



Continued International Cooperation in Aerospace

A Requirement For Success

he commercial transport industry is crucial to the U.S. national economy. In addition to being a major U.S. exporter, the industry plays a key role in maintaining the production base necessary for national security and in driving technology development. A domestic commercial aerospace industry is also important to the national economies of many other countries around the world.

A huge investment is required to support a viable commercial transport industry—for research, product development and production. In fact, the cost of commercial transport manufacture is so high that few manufacturers—or countries, for that matter—can support it alone. As a result, many cooperative international programs have developed in the aerospace industry. Such international cooperation is very attractive to aerospace manufacturers because it allows sharing of costs and risks, and provides market access.

The enormous importance of the aerospace industry to national economies, coupled with the level of investment required, has spawned international trade in the civil aircraft sector that is among the most open in the world. From the perspective of American manufacturers, however, open trade cannot be taken for granted. Free trade in the global aerospace market depends on fair competition—that is, competition without government intervention, such as unfair trade barriers or trade-distortive subsidization of a domestic industry. The General Agreement on Tariffs and Trade (GATT) establishes the multilateral disciplines that can promote such a world trading environment. The U.S. and its trading partners must bolster the GATT. Barriers to efforts supporting the GATT and clarifying its interpretation could lead to serious deterioration of the world economy.

Today, international cooperation is more significant in the aerospace industry than in most other U.S. industries. Expanding international cooperation plays an important role in facilitating aerospace trade by increasing the efficiency of the global industry and overcoming some of the barriers encountered in a nationalistic trading environment. Other industries are beginning to face circumstances—similar to those which exist in aerospace—that will encourage international cooperation and necessitate an open, fair trading environment.







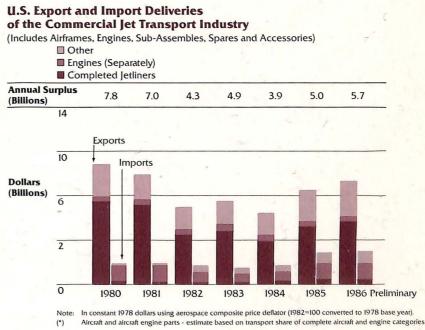
International Trade Flows In Aerospace

he volume of world trade in aerospace products is enormous. Few other industry sectors generate anywhere near the volume that aerospace does. According to the United Nations in 1984 (the last year for which figures are available), total free world exports of civil aircraft, engines and parts were \$25.0 billion. The United States, Great Britain, the Federal Republic of Germany, France, Canada and Italy are all major exporters of civil aerospace products. However, many other countries worldwide are beginning to develop aerospace production capabilities.

Aerospace exports are vital to the United States. In 1986, when the U.S. trade deficit approached a record \$170 billion, aerospace exports accounted for nine percent of all U.S. merchandise exports and provided a trade surplus of \$11.8 billion. This balance included exports of \$19.7 billion or 19.1 percent of industry sales.

Exports are particularly important in the commercial transport sector. In 1986, exports of civil products, principally complete commercial transports and aircraft and engine parts, amounted to 75 percent of U.S. aerospace exports (\$14.8 billion). Exports accounted for about 60 percent of commercial transport sales. *Figure 1* shows U.S. exports and imports of commercial transport aircraft, engines and parts.

Figure 1



U.S. imports of aerospace products have risen even more dramatically than exports in recent years. U.S. imports of all aerospace products exceeded \$1 billion for the first time in 1979, but by 1986 they amounted to \$7.9 billion. Civil aircraft and aircraft and engine parts and equipment make up the largest share of foreign sales into the U.S. market. Figures 2 and 3 show U.S. aerospace exports by destination and imports by origin.

Figures 2 and 3

U.S. Exports of Aerospace Products@ By Major Countries of Destination Calendar Years 1982-1986

(Millions of Dollars)

Major Countries of Distination	1982	1983	1984	1985	1986
Australia	\$312	\$390	\$445	\$1,034	\$1,327
Belgium Luxembourg	213	281	247	216	345
Canada	909	1,014	1,121	964	1,005
Egypt	163	94	292	102	98
France	1.182	1,190	1,011	1,014	1,480
Germany, West	910	594	651	967	1,282
Israel	237	430	444	333	304
Italy	253	323	469	725	533
Japan	1,094	1,540	1,305	1,792	2,209
Korea, South	275	274	382	536	301
Netherlands	302	401	331	217	625
Saudi Arabia	525	380	419	687	670
Singapore	178	549	691	641	529
Taiwan	391	266	264	358	238
United Kingdom	736	1,087	1,276	1,566	1,301

Source: U.S. Department of Commerce, International Trade Administration.

Includes all civil products, f.a.s. basis; excudes military products, which are not reported by country of destination. 0

U.S. Imports of Aerospace Products@ By Major Countries of Origin

Calendar Years 1982-1986 (Millions of Dollars)

Major Countries of Origin	1982	1983	1984	1985	1986
Canada	\$1,200	\$1,018	\$1,397	\$1,552	\$1,905
France	827	726	1,109	1,673	2,007
Germany, West	97	124	121	229	315
Israel	126	73	142	132	211
Italy	124	113	143	138	221
Japan	200	177	173	185	272
Netherlands	109	49	124	219	275
Singapore	30	36	100	114	121
United Kingdom	1,122	933	1,163	1,562	1,898
	France Germany, West Israel Italy Japan Netherlands	Canada\$1,200France827Germany, West97Israel126Italy124Japan200Netherlands109Singapore30	Canada \$1,200 \$1,018 France 827 726 Germany, West 97 124 Israel 126 73 Italy 124 113 Japan 200 177 Netherlands 109 49 Singapore 30 36	Canada\$1,200\$1,018\$1,397France8277261,109Germany, West97124121Israel12673142Italy124113143Japan200177173Netherlands10949124Singapore3036100	Canada\$1,200\$1,018\$1,397\$1,552France8277261,1091,673Germany, West97124121229Israel12673142132Italy124113143138Japan200177173185Netherlands10949124219

Source: U.S. Department of Commerce, International Trade Administration.

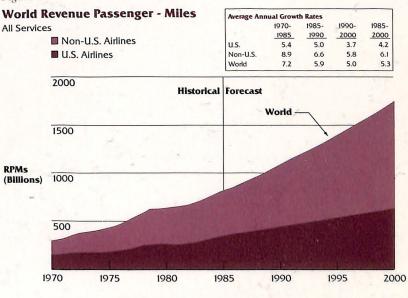
0 Includes civil and military products; c.i.f. basis Figure 5 **Airline Market Shares** by Geographic Area 1985 RPMs: 828 Billion OECD Countries 78.8% World Domestic 46.6% World International 53.4% Canada 3.5% Latin America 5.1% U.S. 42.4% Africa 3.0% Middle East 3.3% lapan 4.7% Aust/N.Z. 28% Other Asia 9.8% Europe 25.4% U.S. International 8.9% U.S. Domestic-33.5% Non-U.S. Non-U.S. Domestic 13.1% International 44.5% 2000 RPMs: 1800 Billion OECD Countries 72.2% World Domestic 44.9% World International 55.1% Canada 3.1% Latin America 6.5% U.S. 35.9% Africa 2.6% Middle East 3.6% Japan 6.3% Aust/N.Z. 3.0% Other Asia 15.1% Europe 23.9% U.S. International u.s. 6.8% Domestic 29.1% Non-U.S. Non-U.S. Domestic 15.8% International 48.3%

Paradoxically, the U.S. represents the largest single market for aerospace products and yet has an aerospace industry that is export-oriented, indeed, export-dependent. Further examination of aerospace trade flows shows that this dichotomy exists in other major aerospace supplier nations. The European Economic Community (EEC) (excluding Spain and Portugal for which figures are not available) had a positive aerospace trade balance of 1452.2 (MIO ECU) (or about \$ 1.1 billion) in 1985. About 30 percent of EEC aerospace exports, \$2.2 billion, are destined for the United States and 45 percent of imports, \$2.8 billion, are from the United States.

In 1985, about 30 percent of EEC aerospace turnover (production net of change in backlog—roughly equivalent to sales) was exported. There was a slightly heavier dependence on exports in the civil sector (40 percent) than in military production (27 percent).

Market projections for airline passenger travel and other civil aerospace customers show strong growth in many markets worldwide for the foreseeable future. *Figures 4 and 5* show total projected growth and geographic distribution of the market. This growth, particularly that projected for less developed nations, indicates the potential for trade in the international civil aerospace industry.






Note: Excludes USSR and non-ICAO nations, but includes Peoples Republic of China and Talwan. Source: Boeing Commercial Airplane Company

Source: Boeing Commercial Airplane Company





Aerospace Production And Trade

he total volume of world aerospace trade demonstrated by the preceding statistics is composed of several different types of trade flows. The first type of trade involves the sale of final products, in this case complete aircraft and engines, or replacement parts to customers such as airlines, repair facilities and leasing companies. The second type of trade involves shipment of intermediate products between suppliers and prime manufacturers. Many forms of international cooperation including subcontracting, licensed production, joint ventures and co-production—which have developed in the aerospace industry—contribute to this latter type of trade. Trade in intermediate products is likely to continue to grow in this industry because these international arrangements are attractive for a number of reasons to both companies and countries.

The development of aerospace products, whether airframe, engine or component, often involves very high costs and risks. For example, a new airframe may involve \$3 billion in non-recurring development cost, while a new engine may cost more than \$1 billion. International cooperation allows the pooling of resources for programs that would be too large for any single manufacturer. International cooperation effectively reduces the risks involved for any one manufacturer and allows a number of different nations to participate in a market segment that can support only a very limited number of products.

For some firms, international cooperation can also provide an efficient basis for market participation through specialization in a product or through product support including marketing, repair and modification activities, and logistic support.



Achievement of the benefits of cooperation-not only for major airframe and engine producers but also for producers of subassemblies and components-is closely tied to an open, fair trading environment. The domestic markets of most nations are not large enough to sustain sufficient production runs to efficiently support the manufacture of complete aircraft or engines. Similarly, few domestic markets can justify the manufacture of many components or subassemblies. With fair international competition, on a commercial basis, suppliers can market to prime manufacturers in different countries and can specialize in specific product types. Specialization captures the economies of scale and drives down the cost of aerospace products. The resulting efficiency is also clearly beneficial to airlines, governments and other customers who must live within budget constraints. The rise in this kind of product specialization in aerospace can be seen from the growing level of intra-industry trade among the industrialized nations.

Firms also undertake international joint ventures as a means of gaining market access in participating countries. Joint ventures with manufacturers located in countries with large domestic markets, such as the United States, are particularly attractive. International cooperation is one way to alleviate the pressures of nationalism or regionalism that sometimes influence sales campaigns. In the absence of cooperative arrangements, nationalistic pressures can cause aircraft or subassembly purchase decisions to be made for political rather than technical or cost reasons—a practice that is detrimental to an international industry. Importance Of Aerospace Trade To National Economics

ational economies benefit from the increased trade in aerospace products. For the developed nation with existing aerospace production capabilities, trade and cooperation-to the extent it contributes to trade-offer expanding markets which can support further technology development. Export sales increase the number of aircraft of a given model produced and lower the average cost of research and other non-recurring costs. The additional income generated can be used to support continuing research for future models. New aircraft models compete in the world market because of their improved safety, efficiency and comfort-rather than strictly on the basis of cost per seat—so new technology can help maintain an industry's vitality, even when it is facing competition from less developed nations with lower wage rates. Aerospace exports are also a source of national prestige and maintain industrial capacity needed for national security.

Market projections for civil aircraft are strong for less developed areas of the world, but countries in those regions have their own national development agendas and may insist on sharing in the benefits of aircraft production and sales. Cooperative business arrangements provide immediate access to markets for the products of the developing nation—both intermediate aerospace goods and other types of products. This generates income which can be used to purchase transportation equipment for the infrastructure critical to the nation's overall development needs. International cooperation is also an efficient means of developing domestic technical capabilities. Through licensing or other cooperative arrangements, development efforts are channeled into areas that are immediately useful. Careful planning of related international cooperative efforts can quickly raise the general level of a developing nation's technology.



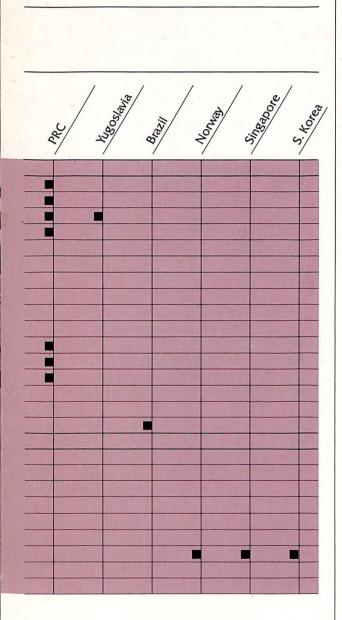


Figure 6

International Cooperation in Commercial Aircraft Participating Nations

				, , ,		
		lý. Ceimany Ispain	1. /		Sweden Netherlands	
	0	E.	the se		erla	allia Pess
	France	W. Ger	Canada Benelux	Spain Italy	Sweden Netherlan	Indonesia
Major Programs	5 5 4	Z B	0 0	5/ 2/	5/ 7/ 5	
Airframes						
DC-9/MD-80						
DC-10/MD-11						
B-737						
B-747				Sala and a series		NARA SE SECUR
B-757						
B-767						
B-7]7						A DAY REAL PROVIDENCE
A300/310						
A320						
F-100						
BAe 146						
DHC-8						
ATR-42						
SAAB-340 @						
CN-235						
Brasilia						
Engines						
RB-168						
Olympus						
CFM-56						
CF6-80C						
V-2500						
PW-2037						
PW-4000						
GE-UDF						
JT8D-200						

@ U.S. participated in development but has since reduced its participation to major subcontractor.



The magnitude of the economic benefits of trade and cooperation to manufacturing firms and participating nations have led to significant internationalization of the aerospace industry. *Figure* 6 gives examples of the extent to which international cooperation already exists in the aerospace industry. In fact, as this figure indicates, there are no major civil aircraft or engine programs in the free world today that are developed and produced by a single country.

While international cooperation began earlier in the aerospace industry than in other industries, the significant factors that both encourage and necessitate cooperation and open, fair trade are not unique to aerospace. The U.S. and its trading partners—both developed and less developed—must rejuvenate efforts to expand free and fair trade and bolster the General Agreement on Tariffs and Trade that establishes multilateral disciplines on the world trading environment.



AIA Members

Aerojet General Aeronca, Inc., A Fleet Aerospace Company Allied-Signal Aerospace and Electronics Company Bendix Aerospace Sector The Garrett Corporation Aluminum Company of America Argo-Tech Corporation B.H. Aircraft Company, Inc. The Boeing Company Celion Carbon Fibers A Division of BASF Structural Materials, Inc. Colt Industries Inc. Chandler Evans Inc. Manasco Inc. Delevan Corporation Lewis Engineering Criton Technologies E-Systems, Inc. FMC Corporation Gates Learjet Corporation General Dynamics Corporation General Electric Company **RCA** Corporation General Motors Corporation Hughes Aircraft Company Allison Gas Turbine Division The BF Goodrich Company Grumman Corporation Harris Corporation Hercules Incorporated Honeywell Inc. **IBM** Corporation Federal Systems Division **IC** Industries Pneumo Abex Corporation Abex Aerospace Division Cleveland Pneumatic Company National Water Lift Company The Interlake Corporation ISC Defense Systems ISC Marquardt **ISC Defense Systems ISC Cardion Electronics** ISC Electro-Magnetic Processes ISC Datacom/Microwave

ITT Defense Systems Group ITT Aerospace/Optical Division **ITT** Avionics Division ITT Defense Communications Division ITT Federal Electric Corporation ITT GilfillanKaman Aerospace Corporation Lear Siegler, Inc. Lockheed Corporation The LTV Corporation Martin Marietta Corporation McDonell Douglas Corporation Morton Thiokol, Inc. Northrop Corporation Parker Hannifin Corporation Precision Castparts Corporation Raytheon Company Rockwell International Corporation Rohr Industries, Inc. The Singer Company Sundstrand Corporation Teledyne CAE Textron Inc. Bell Aerospace Textron Bell Helicopter Textron HR Textron Inc. TRW Inc. United Technologies Corporation Western Gear Corporation Westinghouse Electric Corporation Energy & Advanced Technology Group Zimmerman Holdings Inc.

AIA

State of the second

1

Aerospace Industries Association of America, Inc. Washington, D.C.